Title: How language environment, age and cognitive capacity support the bilingual development of Syrian refugee children recently arrived in Canada

Short auxiliary title: Bilingual development in Syrian refugee children

Authors and affiliations:

Johanne Paradis¹, Adriana Soto-Corominas¹, Xi Chen² and Alexandra Gottardo³

¹University of Alberta, ²Ontario Institute for Studies in Education/University of Toronto,

³Wilfrid Laurier University

Author Note:

Acknowledgments: We would like to first thank the families for the taking the time and effort to participate in this research. We also acknowledge the important contribution of the student assistants in all three cities who collected the data. This research was funded by the Social Sciences and Humanities Research Council of Canada through a Partnership Grant (PI: Ungar) and an Insight Developmental Grant (PI: Chen), for which we are grateful.

Correspondence: Johanne Paradis, Department of Linguistics, University of Alberta, Edmonton, AB, T6G 2E7, johanne.paradis@ualberta.ca

Abstract

Research on the bilingual development of refugee children is limited, despite this group having distinct characteristics and migration experiences that could impact language development. This study examined the role of language environment factors, alongside age and cognitive factors, in shaping the Arabic-L1 and English-L2 of recently arrived Syrian refugee children in Canada (N=133; Mean age=9 years old; Mean family residency=23 months). We found that Arabic was the primary home language with some English use among siblings. Children did not engage frequently in language-rich activities in either language, especially not literacy activities in Arabic. Parent education levels were low: most had primary school only. Hierarchical regression models revealed that stronger non-verbal reasoning skills, more exposure to English at school, more sibling interaction in English, more frequent engagement in language-rich activities in English, and higher maternal and paternal education were associated with larger English vocabularies and greater accuracy with verb morphology. Arabic vocabulary and morphological abilities were predicted by older age (i.e., more L1 exposure), stronger non-verbal reasoning skills and maternal education. We conclude that proximal environment factors, like language use at home and richness, accounted for more variance in the L2 than the L1, but parent factors accounted for variance in both languages.

Key words: Bilingual development, child second language acquisition, input factors, individual differences, refugee children and youth

How language environment, age and cognitive capacity support the bilingual development of Syrian refugee children recently arrived in Canada

Children from migrant families need to acquire oral language skills in the majority language (their second language, L2) as a foundation for literacy skills, academic achievement and social inclusion more broadly (Clarke, Snowling, Truelove & Hulme, 2010; National Academies of Sciences, Engineering, and Medicine, 2017; Whiteside, Gooch & Norbury, 2017). Additionally, these children should continue to develop their first/heritage language (L1) because of the psychosocial and cultural benefits for identity and family relationships and because their L1 abilities can form a foundation for their L2 learning and additive bilingualism (Cummins, 2000; Extra & Yagmur, 2010; G. Jia, 2008; Oh & Fuligni, 2010; Tseng & Fuligni, 2000). Much research has shown that home language environment factors are determinants of bilingual children's acquisition of their L2, as well as maintenance of their heritage L1.

Between 2015 and 2018, 58,650 refugees from Syria arrived in Canada, and the majority are children and youth, as most have migrated in family groups (Immigration, Refugees and Citizenship Canada, 2018; Statistics Canada, 2019). More than half are government assisted refugee families, meaning UNHCR convention refugees, with the next biggest group being privately sponsored refugees (Korntheuer, Maehler & Pritchard, 2017). Refugee children, especially those fleeing conflict, can have adverse pre-migration experiences, e.g., interrupted schooling, witnessing violence and time in refugee camps. Refugee children and youth face challenges in the education system and in societal integration more generally due to adverse preand post-migration factors (Hadfield, Ostrowski & Ungar, 2017; Kanu, 2008; MacNevin, 2012). Furthermore, the recently arrived Syrian families tend to be larger, to have less well-educated parents, to have lower fluency in English, and to be less likely employed when compared with other refugee groups who have migrated to Canada (Statistics Canada, 2019). These distinct characteristics of Syrian refugee children and families could influence their home language environments, and in turn, their language learning (*cf.* Prevoo et al., 2014).

In spite of their distinct characteristics, there is very little research focussed on bilingual development specifically in recently arrived children from refugee backgrounds. Studies on the impact of language environment factors on bilingual development typically group children from families with diverse migration and residency backgrounds together, for example, studies might include refugee and skills-based immigrant families, families with long and short residency in the host country, and parents who are first and second generation (e.g., Chondrogianni & Marinis, 2011; Hammer et al., 2012; Paradis, 2011; Place & Hoff, 2016; Prevoo et al, 2014; Sorenson Duncan & Paradis, 2018). In the Canadian context, economic immigrants undergo a separate selection process from refugees: the former is a competitive process based on skills, education and resources and the latter is a process based on humanitarian concerns. Furthermore, the bulk of research on language environment and bilingual development has been conducted with young children, mainly 3-8 years old, (e.g., Pham & Tipton, 2018; Place & Hoff, 2016; Prevoo et al., 2014; Sorenson Duncan & Paradis, 2018) and research with older bilingual children and youth focuses mainly on those with longer residency and who have had most or all their education in the host country (e.g., Bayram et al., 2017; Flores, Santos, Jesus, & Marques, 2017; Kaltsa, Prentza, & Tsimpli, 2019; except see G. Jia & Aaronson, 2003 and G. Jia & Fuse, 2007). Syrian families have recently migrated to Canada as refugees with children and youth of various ages. These families include older children and youth who are beginner learners of English, as well as parents who might not possess the cultural capital and resources of economic

immigrants and/or families who have resided longer in Canada. In sum, existing research is insufficient for informing our expectations of the language environments and bilingual development of the thousands of Syrian refugee children who have recently arrived in Canada and elsewhere.

Accordingly, the objectives of this study were as follows: (1) to examine the language environments and the English and Arabic lexical and morphological development of children from Syrian refugee families at the early stage of their settlement in Canada, and (2) to determine how language environment factors shape children's English and Arabic development at this early stage, in addition to factors such as, age, amount of schooling and cognitive capacity.

Language Environment and Bilingual Development

It is widely understood that more input in the L1 and L2, particularly at school, is related to greater proficiency in the L1 and the L2 for bilingual children (Chondrogianni & Marinis, 2011; Hammer et al., 2012; Paradis, 2011; Paradis et al., 2017; Pham & Tipton, 2018; Place & Hoff, 2016; Prevoo et al., 2014; Oller & Eilers, 2002; Sorenson Duncan & Paradis, 2018; Unsworth, Argyri, Cornips, Hulk, Sorace & Tsimpli, 2014). More at issue is the differential impact of the sources and qualitative aspects of this input, such as language use with different interlocutors at home, richness of the L2 and L1 environment outside school and parent factors like maternal L2 fluency and maternal education.

Relative use of L1 and L2 at home. In Paradis (2011) and Paradis et al. (2017), how much 4-7 year-old bilingual children from diverse L1 backgrounds heard and used their English L2 at home was not predictive of their L2 acquisition of vocabulary, morphology and syntax, but amount of L2 exposure in school was a strong predictor. Quality differences between the English at school (native-speaker teacher and many native-speaker classmates; rich level of language being used; language input through reading) and at home (input from non-native speaker parents) was suggested as a reason. In these studies, aggregate scores were used to gauge total home input in the L2, and interlocutors at home might not all have had the same levels of proficiency in the L2. Indeed, input in the L2 from parents who are less fluent / not native speakers is less supportive of English L2 development than input from fluent / native English-speaking parents in preschool- and school-age children (Chondrogianni & Marinis, 2011; Hammer et al., 2012; Paradis, 2011; Place & Hoff, 2016; Sorenson Duncan & Paradis, 2018). In addition to qualitative properties of the input, interlocutor makes a difference. Bridges and Hoff (2014) found that older siblings spoke more in English to their toddler brothers and sisters than the parents in Spanish-English bilingual households. In a study with 224 Spanish-English kindergarteners, Rojas et al. (2016) found that stronger English L2 expressive skills (MLUw and lexical diversity) were predicted by more interactions with siblings and peers (who used more English than parents). Similarly, Sorenson Duncan and Paradis (in press) found that L2 input-output with older siblings positively influenced lexical and morphosyntactic skills in 5-year-old English L2 learners from diverse L1 backgrounds, but there was limited evidence that L2 input-output from mothers had an effect.

Use of the L1 at home could be even more predictive of L1 development since bilingual children have access to the majority L2 in the community and at school, but more restricted access to the L1 outside the home. Several studies have found a positive relationship between more L1 input-output at home, and stronger abilities in the L1 for bilingual children (Altman et al., 2014; Flores et al., 2017; Place & Hoff, 2016; Hammer et al., 2012; Prevoo et al., 2014; Pham & Tipton, 2018; Rojas et al., 2016; Sorenson Duncan & Paradis, 2019). Hammer et al. (2012) found fathers' language use to have separate effects than mother's language use;

specifically, children of fathers who used less English with them had superior Spanish abilities. Altman et al. (2014) found that pro-Russian family language policies led to superior Russian skills in Russian-Hebrew children in Israel; however, regardless of family language policy, parents and children spoke more Russian with each other, and siblings spoke more Hebrew with each other. Rojas et al. (2016) found the mirror image of their results for English in Spanish: interactions with siblings and peers had negative effects on children's L1 Spanish expressive skills in kindergarten (presumably because these are happening in English). Language use among siblings can have long-term effects on the L1 beyond these early years. Flores et al. (2017) reported that, among Portuguese-German bilinguals in Germany aged 6-16 years, first-borns had stronger Portuguese skills than later-borns, a pattern attributed to the families' long-term residency in the host country where older siblings bring the L2 into the home through schooling. Studies of Arabic-English and Mandarin-English young adults in the United States showed that stronger Arabic and Mandarin skills were predicted by participants using Arabic and Mandarin more frequently with more interlocutors, especially family, over time (Albirini, 2014; G. Jia, 2008).

Because the Syrian families who have recently arrived in Canada tend to be large, opportunities for sibling interaction is greater than in some existing studies. Therefore, we examined relative use of the L1 and L2 at home separated by younger and older siblings and parents in this study.

Richness of the language environment. Researchers have also examined the richness of children's home language environments beyond use of the L1 and L2 in conversations among family members. Richness refers to the amount of diverse and complex input and output children experience, for example, the frequency of children's engagement in L2 print and audiovisual

media, extra-curricular activities in the L2 and socializing with friends in the L2. Studies including a composite richness variable have shown this to positively promote stronger L2 vocabulary, morphology, syntax and narrative skills (Govindarajan & Paradis, 2019; G. Jia & Aaronsson, 2003; G. Jia & Fuse, 2007; Paradis, 2011; Paradis et al., 2017). G. Jia and Aaronson (2003) is particularly relevant to our study because it included children aged 5-16 at arrival and followed them for 3 years. The richness of the L2 environment increased over this time, but more so for the child vs. youth arrivals; for the latter, preference for the L1 and a richer L1 environment outside school persisted longer. G. Jia and Fuse (2007) found that, after 5 years of residency for the same participants, richness of the L2 environment predicted more variance in L2 outcomes than age of arrival. Regarding home literacy practices in particular, Prevoo et al. (2014) found that reading in Dutch increased the Dutch vocabulary of Turkish-Dutch 5- and 6-year-olds. Kaltsa et al. (2019) found that language and frequency of early and current home literacy practices in Greek had a positive impact on 8-to-10-year-old Albanian children's syntactic abilities in their Greek L2.

Like language use with family members, richness of the L1 environment is possibly more vital to the acquisition of the heritage language than to the L2 because it is a minority language (G. Jia, 2008). G. Jia and Aaronson (2003) found richness of the L1 environment to correlate with parents' report on child and youth L1 proficiency. Greater frequency in an average week of media, extra-curricular activities and socializing in Mandarin was associated with stronger Mandarin narrative abilities in bilingual children in Canada (R. Jia & Paradis, 2015). Pham and Tipton (2018) found a positive association between L1 richness at home and L1 vocabulary in 5-to 8-year-old Vietnamese-English children in the US. Access to schooling and/or having literacy in the L1 can be considered a component of L1 richness, and adult retrospective studies have

found that being literate in the L1 and having access to written media in the L1 promotes longterm maintenance (Albirini, 2014; G. Jia, 2008). Bayram et al. (2017) found that being literate in Turkish predicted stronger abilities with Turkish complex syntax (passives) in Turkish-German bilingual youth in Germany.

Most previous studies have not focussed specifically on children from recently arrived families who are coping with transitions and have limited financial resources, so examining the role of language environment richness in Syrian families would contribute uniquely to understanding the role of this factor at the early stages of L2 development and L1 maintenance.

Maternal education. Maternal education is associated with greater quantity and quality of linguistic input to children, and indexes family environment and cultural capital more broadly; therefore, it has been found be a robust predictor of children's linguistic growth (Hoff, 2006; Prevoo et al., 2014). Higher maternal education is associated with greater proficiency in English among Spanish-English preschoolers (Place & Hoff, 2016; Hammer et al., 2012; Rojas et al., 2016). Golberg, Paradis and Crago (2008) found that higher maternal education predicted larger L2 vocabularies across 5 time points in a 2-year longitudinal study on school-age, English L2 children with diverse L1 backgrounds. Sorenson Duncan and Paradis (2018) found that maternal education levels were associated with higher English L2 fluency and this, in turn, was associated with stronger English L2 morphosyntax in 5-year-old children from diverse L1 backgrounds. Prevoo et al. (2014) found that mothers of Turkish-Dutch bilingual children with higher levels of education provided more reading input in Dutch to their children, had more books in the home, and this in turn, boosted children's Dutch vocabulary. Most mothers had received all their education in Dutch.

In contrast, the connection between maternal education levels and bilingual children's L1 development has produced conflicting findings. There was no evidence for an impact of maternal education on the L1 (but there was on the L2) in Place and Hoff (2016), Prevoo et al. (2014) and Rojas et al. (2016). In contrast, R. Jia & Paradis (2015) found that higher maternal education predicted stronger Mandarin skills. Sorenson Duncan and Paradis (2018) reported that mothers who received their education mainly in the L1 used more L1 with their children and, in turn, use of more L1 was associated with great L1 proficiency. Thus, the impact of maternal education on L1 abilities seemed to be mediated by the association between language of education and language choice (see also Prevoo et al., 2014).

Because the Syrian families in this study have recently arrived in Canada, it is possible that maternal education would have impact on the L1 as well as the L2 because the impact on the L1 would have accumulated over time in a functionally monolingual environment. Furthermore, previous research on monolinguals and bilinguals tends to look at maternal education only, but for the Syrian families, fathers might be at home more because most families were receiving social assistance and parents had not yet integrated into the workforce. Therefore, we investigated L2 fluency and education effects of both fathers and mothers on children's language.

Age, Cognitive Factors and Bilingual Development

Not only language environment factors, but also child-internal factors, such as, age of L2 acquisition onset (AOA) and cognitive capacities, influence bilingual development. Studies that have controlled for the amount of L2 input have shown that older AOA within the early childhood years is associated with more advanced L2 development in vocabulary and morphosyntax for children in L2-majority contexts (Chondrogianni & Marinis, 2011; Golberg et

al., 2008; Paradis, 2011), as well as for children in instructed L2 contexts (Rothman et al., 2016). These researchers hypothesized that the older-learner advantage is likely due to beginning L2 acquisition with greater linguistic and cognitive maturity. However, G. Jia and Aaronson (2003) and G. Jia and Fuse (2007), who included participants with AOAs ranging from 5-16 years, found that the older-learner advantage was not borne out over time and younger arrivals surpassed the older arrivals in L2 abilities after 5 years.

Regarding maintenance of the heritage L1, younger AOA children have had a shorter period of being functionally monolingual in the L1, which is a risk factor for variable attainment in the L1 long term (G. Jia, 2008; Montrul, 2016). Furthermore, younger heritage language children have had less exposure to the language than their older peers/siblings, and so age at testing is also an important factor (Flores et al., 2017). Older age and AOA were associated with stronger L1 narrative and complex syntax abilities in Mandarin L1-English L2 school-age children in Canada (R. Jia & Paradis, 2015, 2018). Flores et al. (2017) also found that performance on a task measuring Portuguese morphosyntax in Portuguese-German children and youth increased with age. Finally, in a retrospective study with Mandarin-English bilingual adults in the United States, self-rated proficiency in Mandarin was related to AOA (G. Jia, 2008).

Aside from age, cognitive capacities that are implicated in language learning predict variation in children's bilingual development. In Paradis (2011) and Paradis et al. (2017), both phonological short-term memory and non-verbal analytic reasoning were strong predictors of lexical, morphological and syntactic abilities in children aged 4-7 with 1-3 years of learning English as an L2 in Canada. Pham and Tipton (2018) found that phonological short-term memory predicted both English and Vietnamese vocabulary in bilingual children aged 5-8 years in the United States. R. Jia and Paradis (2018) also found that individual differences in phonological short-term memory were associated with bilingual children's syntactic abilities in L1 Mandarin.

Because the Syrian families in this study have children of various ages, understanding variance in bilingual development attributed to age factors needs to be considered. Also, while refugee children are likely to have different language environments from other groups of bilingual children, there is no reason to assume their inherent cognitive capacities for language learning would be different.

The Present Study

With the objective of addressing the gap in existing research on bilingual acquisition in children from refugee backgrounds, this study examined the language environment and the lexical and morphological abilities in English and Arabic of recently arrived Syrian refugee children in Canada. This study reports Wave 1 data from an on-going longitudinal study. The role of language environment factors, alongside age and cognitive factors, in shaping children's L1 and L2 abilities at this early stage was our central focus. We included both a vocabulary and a grammar measure to assess whether these individual difference factors predicted separate linguistic subdomains in unique ways (*cf.* Paradis et al., 2017). Our specific research questions were:

1) What are the characteristics of Syrian refugee children's language environments? What is the relative use of L1 and L2 with parents and siblings? How frequently do children engage in language-rich activities in English and Arabic? What is the distribution of education levels among mothers and fathers and what is their L2 fluency? As newly arrived families with limited

resources, our expectations were that the home language environment might include characteristics that pose challenges for supporting bilingual development.

2) To what extent do language environment, age and cognitive factors determine individual differences in Arabic and English? Do the same factors predict lexical and morphological abilities? Do the same factors predict development in the L1 as in the L2? Based on the previous research reviewed above, we anticipated that environment, age and cognitive factors would predict both lexical and morphological abilities, but not necessarily in the same way for the societal and the heritage language.

Method

Participants

One hundred and thirty-three children in 73 families from three Canadian cities (Edmonton, Toronto and Waterloo) participated in this study. Children had a mean age of 9.36 years (SD = 1.96, range = 6-13) and 83.5% of the children in the study had siblings who also participated. The average number of children per family was 4.33 (SD = 1.44, range 2 to 8). All families were resettled in Canada as refugees in 2015-2017 and had a mean length of residency in Canada of 23.05 months (SD=7.44; range = 2-37) at Wave 1. While we do not have a precise breakdown, the families were a mix of government assisted and privately sponsored refugees (for more details on these categories, see Korntheuer et al., 2017). Government assisted refugees are UNHCR convention refugees selected on the basis of humanitarian concerns and this group often includes parents with relatively lower levels of education (*cf.* Statistics Canada, 2019). All families were Arabic-speaking, i.e., no Kurdish- or Assyrian-speaking families. Children were attending English-medium schools and had approximately 2 years on average of English

schooling at time of testing, ranging from kindergarten (first year of schooling in Canada) to grade 7, with most children in grades 3 and 4. Because of the civil war in Syria and their migration experience, many of the older children had their schooling in Arabic interrupted, and most of the younger ones had no opportunity to attend school in Arabic. Only 67.7% of children had any schooling before arriving in Canada and 34.6% had spent time in a refugee camp before their arrival.

Procedures

Children and their parents were either visited in their homes or at the children's schools by two research assistants, one of whom spoke Arabic fluently. Parents were administered a questionnaire in Arabic, as an interview, to gather information on family demographics and the home language environment (Alberta Language Environment Questionniare-4). Children's English vocabulary and grammatical abilities were assessed through standardized measures administered by an assistant who spoke English fluently (Peabody Picture Vocabulary Test-IV, Test of Early Grammatical Impairment). Children's Arabic vocabulary and grammatical abilities were also assessed through measures developed for the Levantine variety of Arabic administered by a fluent speaker of Levantine Arabic (Arabic Language Assessment Battery, Arabic Morphological Awareness). Finally, non-verbal analytic skills were measured using the Matrix Analogies Test.

Alberta Language Environment Questionnaire-4 (ALEQ-4, adapted from Paradis, 2011). Parents were asked questions about the family's pre-migration experiences, about their education background (including English training) and their self-rated fluency in English and use of English outside the home (5-point scale with descriptors – see Appendix). Parents were also

asked to indicate how much Arabic vs. English they used with their children and which languages the children used with older and younger siblings (5-point scale with descriptors – see Appendix). Language input to the child and language output from the child were assessed separately. Finally, parents were asked about the frequency with which their children engaged in language rich activities in English and Arabic in a given week (5-point scale with descriptors– see Appendix). Activities included listening/speaking activities (television, YouTube, What's App, music), reading/writing activities (books, websites, messaging), playing with friends, and extra-curricular activities (homework clubs, sports, religious activities). Individual rating scale scores were obtained and composite scores, estimating the richness of the English and Arabic environments, were calculated by adding the rating scale numbers and dividing by the total number of scales answered to generate a proportion score. The complete ALEQ-4 is available as online supplemental materials.

Peabody Picture Vocabulary Test- IV (PPVT; Dunn & Dunn, 2007). Children were shown an array of four pictures and asked to point to the picture best matching the word given by the experimenter. Raw scores can be converted to standard scores for comparison with monolingual norms. The coefficient alpha of internal consistency for the PPVT for the age range tested is between .96-.98.

Test of Early Grammatical Impairment (TEGI; Rice & Wexler, 2001). Originally designed for use in a clinical setting, this test includes a sub-test for accuracy with verbal inflection in English, an aspect of grammar that poses difficulty for English L2 learners (Chondrogianni & Marinis, 2011; Paradis, 2011; G. Jia & Fuse, 2007). Children were asked to produce sentences describing pictures to elicit the use of verbal suffixes. For third person singular [-s], children were asked questions like "what does a dentist do?" with expected answers like "A dentist *cleans* teeth" or "A dentist *looks* in your mouth" when viewing a picture of a dentist in an office. For past tense [-ed], children were shown pictures of an activity that was ongoing, followed by a picture with the activity completed. They were asked the following, "The boy is raking and now he is done. Tell me what he did.", with the expected answer, "The boy *raked*". The reliability of this standardized test is measured through test-retest stability. The stability coefficient for the third person singular [-s] sub-test is .92 and, for past tense, .82.

Arabic Language Assessment Battery - vocabulary sub-test (ALAB; Assadi, Shany, Ibrahim, Khateb, & Ben Simone, 2015). Similar to the PPVT, children were asked to point at the picture of an array of four that best matched the word given by the experimenter. This test has no standardized monolingual norms and raw scores are on a different scale from the PPVT, so no direct comparisons can be made between the vocabulary tests. The ALAB is based on Levantine Arabic, which includes the varieties spoken in Syria. The Cronbach's alpha index of reliability for this test was .90.

Arabic Morphological Awareness (AMA; Tibi, 2016). Children read a stimulus word and were asked to indicate what words, from an array of four, were related to the stimulus word. The words included both inflectional and derivational morphological variants, reflecting the productive infix morphological patterns of Arabic. An example would be the word "funny". Participants were asked to indicate which of the following four words ("laughter", "became", "he sacrifices" and "they laugh") were related to the first one. Note that "funny" shares the same root with "laughter" and "they laugh" in Arabic, and thus are related words. If children could not read in Arabic, the experimenter produced all the words aurally. The test is based on Levantine Arabic, which includes the varieties spoken in Syria. The AMA test has no standardized monolingual norms. The Cronbach's alpha index of reliability for this test was .85. **Matrix Analogies Test** (MAT; Naglieri, 1985). This test measures non-verbal analytical skills. Children were administered two subtests of the MAT: reasoning by analogy and spatial visualization. Both subtests asked the children to select the picture that best completed a matrix. Since only two subtests were used, a standard score could not be computed. Instead, a compound raw score of the two tests was calculated to be used as a predictor. The Cronbach's alpha coefficient of reliability for the compound scores was .87.

Results

Language Environment Characteristics

Participant characteristics are summarized in Table 1. Non-parametric Wilcoxon signed rank tests were used to compare variables, due to some violations of normality. Children had more schooling in English than in Arabic (V = 5421; p = .007). There was a moderate positive correlation between age and schooling in Arabic (r = .569, p < .001), indicating that older children had more schooling in Arabic. Arabic predominated in language use at home since the overall score was 1.28 on a 5-point scale where lower numbers indicate more Arabic. However, there was a difference in language use among family members (see Language Use at Home). The overall richness of children's home language environments was similar in English and Arabic, but comparisons of individual rating scales revealed uneven distribution of activities across languages (see *Environment Richness*). Mothers and fathers had similar total years of education, and the majority had primary education only; distribution of education levels is displayed in Figure 1. Mothers and fathers reported having spent the same amount of time studying English in Canada and also reported self-ratings of English fluency between "limited fluency" and "somewhat fluent" on average. However, mothers indicated that they interacted in English outside the home significantly less frequently than fathers (V = 282, p < .001).

Table 1.

Participant and family characteristics

	Mean	SD	Range
Age (years)	9.36	1.96	6-13
Length of residency in months ^a	23.05	7.44	2-37
Length of English schooling in months	17.63	6.53	2-30
Length of Arabic schooling in months	14.52	15.08	0-72
Use of English/Arabic at home ^b	1.28	.50	1-3.2
English richness	.42	.13	.28
Arabic richness	.42	.10	.284
Maternal years of education ^a	9.89	3.99	0-17
Paternal years of education ^a	10.11	3.91	4-20
Maternal English training in months ^a	12.20	9.32	0-30
Paternal English training in months ^a	12.07	9.50	0-30
Maternal English fluency ^a	2.69	1.01	1-5
Paternal English fluency ^a	2.90	1.05	1-5
Maternal English interaction ^{a,c}	2.12	1.15	1-5
Paternal English interaction ^{a,c}	2.84	1.40	1-5
Family size ^a	4.33	1.44	2-8

Note. ^aDescriptive statistics per family, not per child. ^bUse of English/Arabic at home is a relative composite score that considers patterns of English/Arabic use by the parents, children, their siblings, and other adults living in the household. Scales are 1-5 (1 = Mainly or only Arabic; 2 = Arabic usually/English sometimes; 3 = Arabic and English equally; 4 = English usually/Arabic sometimes; 5 = Mainly or only English). English/Arabic richness is a proportion score between 0 (lowest richness) -1.0 (highest richness) (see Procedures above). Maternal/paternal English fluency is a self-rating on the scale 1 = Not fluent; 2 = Limited fluency; 3 = Somewhat fluent; 4

= Quite fluent; 5 = Very fluent. $^{\circ}\text{Scales are 1-5}$ (1 = 0-1 hours (never/almost never); 2 = 1-5 hours (a little); 3 = 5-10 hours (regularly); 4 = 10-20 hours (often); 5 = 20+ hours (very often).)

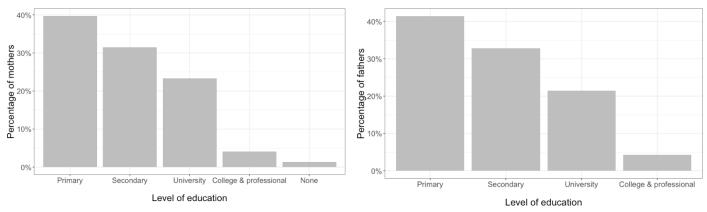


Figure 1. Mothers' (left) and fathers' (right) level of educational attainment. Primary and secondary education are based on the Syrian system. "College & professional" refers to diploma and certification programs beyond secondary school.

Language Use at Home. Individual scores for language choice in input to children from parents and siblings and output from children to parents and siblings are plotted in Figure 2. Recall that lower numbers indicate more use of Arabic. A series of paired-samples Wilcoxon tests showed that parents used less English with the children than their older siblings did (father-older siblings: 1.02 vs. 1.46; V = 17, p < .001; mother-older siblings: 1 vs. 1.46; V = 0, p < .001) and their younger siblings did (father-younger siblings: 1.02 vs. 1.62; V = 22, p < .001; mother-younger siblings: 1 vs. 1.62; V = 0, p < .001). Similarly, the children used more English with their older siblings than with their parents (father-older siblings: 1.12 vs. 1.51; V = 40, p < .001; mother-older siblings: 1.16 vs. 1.51; V = 21, p < .001) and with their younger siblings than with their parents (father-younger siblings: 1.12 vs. 1.51; V = 46, p < .001; mother-younger siblings: 1.12 vs. 1.51; V = 46, p < .001; mother-younger siblings: 1.12 vs. 1.51; V = 46, p < .001; mother-younger siblings: 1.12 vs. 1.51; V = 46, p < .001; mother-younger siblings: 1.12 vs. 1.51; V = 46, p < .001; mother-younger siblings: 1.12 vs. 1.51; V = 46, p < .001; mother-younger siblings: 1.12 vs. 1.51; V = 46, p < .001; mother-younger siblings: 1.20 vs. 1.51; V = 46, p < .001; mother-younger siblings: 1.20 vs. 1.51; V = 46, p < .001; mother-younger siblings: 1.20 vs. 1.51; V = 46, p < .001; mother-younger siblings: 1.20 vs. 1.51; V = 46, p < .001; mother-younger siblings: 1.20 vs. 1.51; V = 46, p < .001; mother-younger siblings: 1.20 vs. 1.51; V = 46, p < .001; mother-younger siblings: 1.20 vs. 1.51; V = 46, p < .001; mother-younger siblings: 1.20 vs. 1.51; V = 46, p < .001; mother-younger siblings: 1.20 vs. 1.51; V = 46, p < .001; mother-younger siblings: 1.20 vs. 1.51; V = 46, p < .001; mother-younger siblings: 1.20 vs. 1.51; V = 46, p < .001; mother-younger siblings:

1.16 vs. 1.51; V = 24, p < .001). No differences emerged in language choice for input and output between children and their older versus younger siblings.

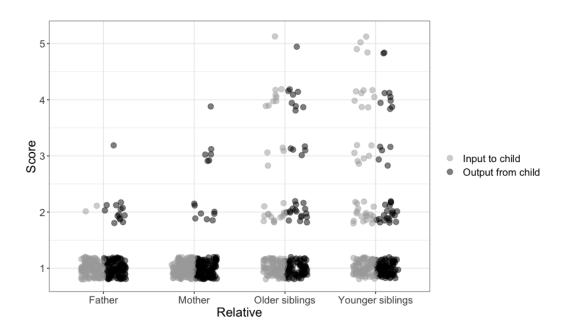


Figure 2. Language choice in input to/output from child and parents and siblings. Lower values indicate more Arabic. Points are jittered to avoid overplotting.

Environment Richness. Individual scores for each language-rich activity in English and Arabic are plotted in Figure 3. The frequency of language-rich activities was not high in either language, since means were in the 1-3 range, i.e., "never/almost never" to "regularly", for each scale. Children spent significantly more time reading and writing in English than in Arabic (2.05 vs. 1.47; V = 2483.5, p < .001). However, children engaged significantly less in speaking/listening activities in English than in Arabic (2.77 vs. 3.14; V = 1985, p = .020) and also spent less time playing with friends in English than in Arabic (1.97 vs. 2.32; V = 985, p = .003). Children also spent significantly less time on extra-curricular activities in English than in

Arabic (1.65 vs. 1.87; V = 1122, p = .018). Extra-curricular activities in Arabic mainly consisted of Koran study classes.

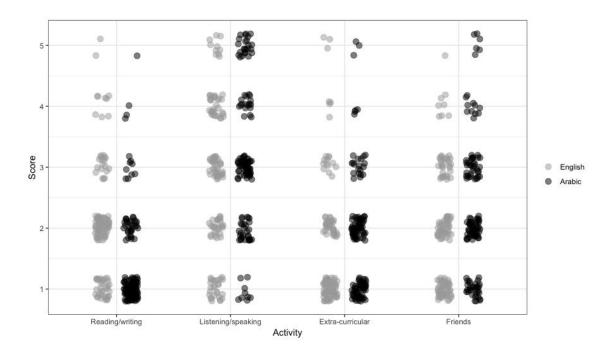


Figure 3. Individual scores of language-rich activities by language. Lower values indicate less frequency of the activity. Points are jittered to avoid overplotting.

Modelling Children's Lexical and Morphological Abilities in English and Arabic

The mean score for all language outcome tests and for MAT (non-verbal analytical reasoning) are given in Table 2. Note that we report both the raw and standard English PPVT score; the standard score indicates that children performed -2 SD below the standard mean for their age. Only 8 children achieved a standard score of 85 or higher on the PPVT. For children of 6 years and older, the criterion score for monolingual performance on the TEGI is between 85% and 97%. Therefore, the group mean was well below the lowest criterion score. Only 11 children were at or above the criterion score for their age.

Table 2.

	Mean	SD
English PPVT (raw)	73.30	26.02
English PPVT (standard)	58.31	17.66
English TEGI (% correct)	43.39	33.29
Arabic ALAB (raw)	45.19	12
Arabic AMA (raw)	46.66	8.87
MAT (raw)	8.53	5.74

Scores for language tests and MAT

In order to determine which factors predict vocabulary and morphological outcomes in children's English and Arabic, we used linear-mixed effects regression models, fit with the *lme4* package in R (Bates, Mächler, Bolker & Walker, 2015). A correlation matrix with all the fixed effects used in the models appears in Table 3 (Spearman's rho). Correlations were small to moderate and thus, not a concern for multicollinearity in any of the models. Note that age, rather than AOA, was entered in the models. This is because for L1, age is an index of cumulative exposure. Chronological age and AOA was strongly correlated in our sample (r = .951; p < .001), so either variable would be expected to behave in a similar way in the models. Note also that the input and output variables for the siblings are combined. Because input and output are strongly correlated in this sample (r = .84, p < .001), we used combined scores instead of entering them separately in the models also to avoid collinearity issues. We did not include parental input/output in the modelling because parents reported speaking only or almost only Arabic to the children (see Figure 1). For the same reason, parental English fluency was similarly omitted from the modelling. Finally, family was entered as a random intercept in the regressions

(i.e., children were nested within families). This allowed us to take into account variation differences within families since many of the child participants were siblings.

Models were created in a hierarchical manner, meaning fixed effects were introduced in steps. In all models, internal factors (age and MAT scores) were introduced in Step 1 (Model 1). (Note that age in Arabic indexes both internal cognitive maturity as well as cumulative quantity of exposure to Arabic.) The Length of English/Arabic schooling was introduced in Step 2 (Model 2), followed by proximal home factors (sibling input/output, English/Arabic richness, and number of children in the family) (Model 3). Distal home/parent factors (maternal and paternal years of education) were introduced last (Model 4). Hierarchical modelling enables us to determine whether home environment factors (Step 3 and 4) explain additional variance not already explained by internal and school factors (Step 1 and 2). It also reveals how variance predicted by each fixed effect can change as a function of adding more fixed effects to the model.

Table 3.

					Sibling					
			English	Arabic	output/	English	Arabic	Number of	Maternal	Paternal
	Age	MAT	schooling	schooling	input	richness	richness	children	education	education
Age										
MAT	.457***									
English schooling	.199*	.172*								
Arabic schooling	.568***	.322***	170							
Sibling output/input	092	.129	.295***	091						
English richness	.130	.158	.265**	.072	.324***					
Arabic richness	.078	.202*	071	.181*	135	.052				
Number of children	.134	049	.130	147	062	167	067			
Maternal education	079	.008	100	.204*	186*	030	.176*	404***		
Paternal education	.095	.164	084	.270**	006	.127	.049	373***	.540***	

Correlation table of all fixed effects with corresponding p values

Note. *** = p < .001; ** = p< .01; * = p < .05

The models for the English vocabulary task, PPVT (raw scores) are given in Table 4. The model fit increased significantly at every step (Model 1-Model 2: $\chi^2(1,6) = 22.614$, p < .001; Model 2-Model 3: $\chi^2(3,9) = 35.087$, p < .001; Model 3-Model 4: $\chi^2(2,11) = 34.338$, p < .001). Model 4 had a marginal pseudo-R² of .666, indicating it explained around 67% of the variance in PPVT scores.¹ Significant effects in Model 4 were MAT, English schooling, sibling input/output, English richness, mother's education.

Table 4.

Hierarchical linear mixed regression for English vocabulary: PPVT raw scores; non-standardized Beta coefficients

Var	iable	Model 1	Model 2	Model 3	Model 4
1.	Age	0.189 *	.144 .	0.126 .	0.099
	MAT scores	0.820 *	0.759 *	0.703 *	0.827 **
2.	Length of English schooling		1.688 ***	1.434 ***	1.599 ***
3.	Sibling input/output			1.727	5.512 **
	English richness			70.319 ***	52.145 ***
	Number children in family			-3.424*	0.268
4.	Mother's years of education				2.358 ***
	Father's years of education				0.889.
Mar	ginal pseudo-R ²	.090	.288	.507	.666
Mar	ginal pseudo-R ² Change		.198	.219	.159

¹ It should be noted that the calculation and interpretation of pseudo-R² is not straightforward for mixed-effects models such as the ones employed in this study and cannot be easily compared to R² in linear regression. The marginal Pseudo-R² values shown in Tables 4-7 were calculated using the package MuMIn in R (version 1.42.1; Barton & Barton, 2015), which employs the method proposed by Nakagawa and Schielzeth (2013). This measure is considered to "represent the variance explained by the fixed effects" (Barton & Barton, 2015, p. 52).

Note. Significance codes: '***' = < .001, '**' = < 0.01, '*' = < 0.05, and '.' = < 0.1.

The models for the English morphology task, TEGI, are presented in Table 5. TEGI scores were log-transformed because they violated the assumption of normally distributed residuals. Thus, the coefficients in these models are not directly interpretable. As with the model for the PPVT, model fit increased with each step (Model 1-Model 2: $\chi^2(1,6) = 6.668$, p = .01; Model 2-Model 3: $\chi^2(3,9) = 21.245$, p < .001; Model 3-Model 4: $\chi^2(2,11) = 13.013$, p = .001). The full model accounted for 34% of the variance in TEGI scores. Significant fixed effects in Model 4 included MAT, English schooling, sibling input/output, English richness and mother's education.

Table 5.

Hierarchical linear mixed regression for English morphology: TEGI scores; non-standardized Beta coefficients based on transformed scores

Var	iable	Model 1	Model 2	Model 3	Model 4
1.	Age	0.008	0.004	0.006	0.007
	MAT scores	0.105 *	0.100 *	0.084 *	0.090 *
2.	Length of English schooling		0.091 *	0.064 .	0.065 *
3.	Sibling input/output			0.413 .	0.674 **
	English richness			4.054 *	3.888 *
	Number children in family			-0.335 *	-0.104
4.	Mother's years of education				0.232 **
	Father's years of education				-0.049
Mar	ginal pseudo-R ²	.077	.132	.267	.343

Marginal pseudo-R ² Change	.055	.135	.076		
<i>Note</i> . Significance codes: '***' = < .001, '**' = < 0.01, '*' = < 0.05, and '.' = < 0.1.					

Table 6 contains the models for the Arabic vocabulary task, ALAB. The model fit increased significantly at Step 2 with the addition of length of Arabic schooling ($\chi^2(1,6) = 6.8532, p = .008$), but it did not improve with the addition of proximal home factors at Step 3 ($\chi^2(3,9) = 5.7459, p = .12$). However, adding parental education at Step 4 improved the model fit significantly ($\chi^2(2,11) = 20.7, p < .001$). The full model accounted for 55% of the variance in the ALAB scores, with age, MAT and mother's and father's education as significant fixed effects.

Table 6.

Hierarchical linear mixed regression for Arabic vocabulary: ALAB scores; non-standardized
Beta coefficients

Var	iable	Model 1	Model 2	Model 3	Model 4
1.	Age	0.225 ***	0.157 ***	0.172 ***	0.168 ***
	MAT scores	0.561 ***	0.569 ***	0.536 ***	0.550 ***
2.	Length of Arabic schooling		0.176 **	0.139 *	0.094
3.	Sibling input/output			-1.298	-0.529
	Arabic richness			6.822	7.591
	Number children in family			-1.257 .	0.251
4.	Mother's years of education				0.719 *
	Father's years of education				0.660 *
Mar	ginal pseudo-R ²	.369	.406	.428	.546
Mar	ginal pseudo-R ² Change		.037	.022	.118

Note. Significance codes: '***' = < .001, '**' = < 0.01, '*' = < 0.05, and '.' = < 0.1.

The hierarchical regression for the Arabic morphology task, AMA appears in Table 7.

For this test, model fit did not improve significantly with the addition of Arabic schooling at Step 2 ($\chi^2(1,6) = 1.0831$, p = .30), or with the addition of proximal home environment factors at Step 3 ($\chi^2(3,9) = 1.894$, p = .59). Despite the lack of significance of the parental years of education in Model 4, adding these factors increased the model fit significantly (Model 3-Model 4: $\chi^2(2,11) = 8.4837$, p = .014). The full model explained 32% of the variance in the AMA scores.

Table 7.

Hierarchical linear mixed regression for Arabic morphology: AMA scores; non-standardized Beta coefficients

Var	iable	Model 1	Model 2	Model 3	Model 4
1.	Age	0.138 ***	0.116 **	0.131 **	0.147 ***
	MAT scores	0.325 *	0.318 *	0.277 *	0.293 *
2.	Length of Arabic schooling		0.059	0.040	-0.009
3.	Sibling input/output			0.305	0.712
	Arabic richness			4.887	7.081
	Number children in family			-0.578	0.163
4.	Mother's years of education				0.383
	Father's years of education				0.338
Mar	ginal pseudo-R ²	.241	.246	.252	.321
Mar	ginal pseudo-R ² Change		.005	.006	.069

Note. Significance codes: '***' = < .001, '**' = < 0.01, '*' = < 0.05, and '.' = < 0.1.

Discussion

This study examined the home language environments and the lexical and morphological abilities of Syrian refugee children recently arrived in Canada. Regression modelling was undertaken to determine how language environment factors, along with age and cognitive factors, predicted variance in children's lexical and morphological abilities in each language. While prior research shows that both internal and external factors can support bilingual acquisition, language environment was a key focus in this study because it is sensitive to different family experiences and backgrounds, while cognitive capacities and age effects are likely to be more constant across such differences.

Language Environment of Syrian Refugee Children

Our analysis of the home language environment indicates that our sample of families is reasonably representative of Syrian refugee families in Canada, as demographic characteristics such as parent education and family size, are line in with a Statistics Canada report based on all Syrian families who arrived in 2015-2016 (Statistics Canada, 2019); this was expected, in part, because many participant families were government-assisted refugees. This representativeness suggests that our findings could generalize beyond our sample, but research with a larger sample is needed to be certain.

We predicted that the language environments might be weaker for the Syrian children in our study compared to other Canadian bilingual children from diverse migration backgrounds and lengths of residency. This prediction was borne out by our analyses. Richness of the L1 and L2 environment and maternal education was lower in this study than in studies of other Canadian English L2 children who had similar amounts of schooling in Canada (R. Jia & Paradis, 2015; Paradis, 2011; Paradis et al., 2017). These other studies by Paradis and colleagues included predominantly immigrant and not refugee families and, consistent with Canada's competitive immigration system, most mothers in these other studies had post-secondary education. Even though overall richness was similar between English and Arabic (.42 and .42) in this study, language activities were not distributed evenly across the two languages. Children engaged in fewer literacy activities in Arabic than English, a likely result of interrupted or no schooling in Arabic. The lower richness of the L1 and L2 environment of this sample may be related to the low education of the parents: around 40% of mothers and fathers had primary education only. While we did not examine the parents' literacy skills, we could hypothesize that less educated parents have lower literacy skills, thus limiting their opportunities to provide rich home literacy practices. However, in our sample there no significant correlations between parental education and English-L2 richness and there was a weak correlation between maternal education and Arabic-L1 richness ($r_s = .176$, p = .042). It is possible that other factors, such as limited financial resources, played a role in determining richness of the home language environment; this would be a worthy topic for future research.

At time of testing, the children had more schooling on average in English in Canada than schooling in Arabic (Table 1), which is noteworthy since children were 9 years old on average. Limited reading/writing in Arabic could be a risk factor for variable attainment in the L1 (Albirini, 2014; Bayram et al., 2017; G. Jia, 2008). However, parents reported that children socialized with friends more in the L1 than the L2, and this could be a potential protective factor for L1 maintenance long-term (Albirini, 2014; G. Jia, 2008). Regarding language use at home, akin to other studies, we found that L2 use was driven by sibling interactions (Altman et al., 2014; Rojas et al., 2016; Sorenson Duncan & Paradis, 2019), although at the time of testing, even among siblings, Arabic use dominated for most families.

Sources of Individual Differences in Children's English and Arabic Acquisition

The primary goal of this study was to determine how much home environment factors predicted children's language abilities after other factors were accounted for: age, cognitive capacity and schooling. Our analyses showed that one or more environment factors emerged as significant predictors in the full model for vocabulary in both languages and morphology in English. Therefore, the environmental characteristics of these Syrian refugee families are having an impact on children's bilingual development.

Models of vocabulary outcomes had a higher pseudo- R^2 than models of morphological outcomes in both languages, meaning that the predictor factors accounted for more individual variance in vocabulary than morphological acquisition. For example, pseudo-R² values for vocabulary models in English and Arabic were .67 and .55 respectively; whereas, pseudo- R^2 values for morphology models in English and Arabic were .34 and .32 respectively. This discrepancy is consistent with findings from Chondrogianni and Marinis (2011) and Paradis (2011) and signals that there are other factors contributing to morphological acquisition than the ones identified in these studies, including the present study. In contrast to overall variance explained, there were clear similarities in terms of the significant predictors for vocabulary and morphology. Maternal education, cognitive capacity (MAT) and cumulative quantity of exposure (schooling for English and age for Arabic) were strong predictors of outcomes in both linguistic subdomains. Regarding comparisons between languages, models of English outcomes included more significant fixed effects than models for Arabic outcomes. More specifically, proximal home environment factors like use of English among siblings and richness of the English environment predicted English-L2, but not Arabic-L1, skills.

Cognitive, Age and School Factors. Non-verbal analytical skills (MAT) was the only factor that significantly predicted scores for vocabulary and morphology in both languages. MAT was one of just two factors significantly associated with higher performance on the Arabic morphology task (AMA). The relationship between cognitive capacity and child L2 acquisition has been found in other studies (Chondrogianni & Marinis, 2011; Paradis, 2011; Paradis et al., 2017; Pham & Tipton, 2018), but cognitive factors are not included as frequently as input factors in research on individual differences in bilingual children. The robustness of this factor in this study suggests it should be included more often. Once individual variance in cognitive capacity was controlled for, older age was associated with better Arabic outcomes but not better English outcomes. For English, it was length of schooling that was strongly associated with higher scores. This is unsurprising since age indexes L1 exposure as much as it indexes cognitive maturity. Therefore, age for Arabic and L2 schooling for English both estimate cumulative quantity of input. Schooling in Arabic did not predict variance in Arabic vocabulary and morphology consistently; it was significantly associated with vocabulary only at Steps 2 and 3. The limited impact could be due to many children having limited or no schooling in Arabic. It is relevant to ask why older age was not associated with stronger L2 outcomes, in contrast to previous research (Chondrogianni & Marinis, 2011; Golberg et al., 2008; Paradis, 2011; Rothman et al, 2016). Perhaps the cognitive capacity variance due to older age was specified mainly by MAT; there was a moderate correlation between MAT and age (Table 3). Another reason could be that the age/AOA range in this study was much wider and included much older children than in previous L2 studies and the older age advantage pertains more to younger children.

Proximal Home Environment Factors. More English use with siblings was associated with better English outcomes, parallel to the findings of Rojas et al. (2016) and Sorenson Duncan and Paradis (2019). More use of English with siblings did not have a significant and negative association with Arabic outcomes, in contrast to findings from Rojas et al. (2016). But, Rojas and colleagues did not separate siblings from peers in their analyses. The lack of relationship between English use at home and Arabic outcomes might change if use of English surpasses Arabic among siblings as length of residency increases. G. Jia and Aaronson (2003) and G. Jia (2008) found that a shift to preference for using English at home emerged after 3 years of residency, and children in this study had 2 years on average.

Since use of English with siblings has a positive effect, one might expect that having more siblings – conversation partners – might also have a positive effect (*cf.* Place & Hoff, 2016). However, number of children in the household was not significantly associated with higher/lower scores once maternal education was accounted for at Step 4 in the models. Because family size and parent education were moderately correlated (Table 3), this could explain why both family size and maternal education were not significant in the final model. Nevertheless, family size had a significant and negative effect on English vocabulary and morphology at Step 3. Therefore, it is possible that having many siblings is not supportive of a child's bilingual development, but further research to disentangle parent education from family size is needed.

Richness of the language environment, as estimated by the frequency of engagement in language-rich activities, was a significant predictor of English vocabulary and morphology, but did not predict either in Arabic. A likely explanation is that Arabic is the more established language, and thus, variations in concurrent richness activities would have less impact than for a language that is being newly learned. Limited schooling in Arabic before migration could explain, in part, the low frequency of reading-writing activities in Arabic. In turn, the low frequency of Arabic reading-writing activities could diminish the potential of language environment richness to boost L1 abilities in children in the 6-13 age range.

In G. Jia and Aaronson's (2003) study of English-Mandarin bilinguals, their L1 richness variable included use of the L1 at home, peer interaction and preference for language activities in the L1. They found that younger arrivals (AOA = 9 or younger) used more English at home, with peers and switched to preference for English activities more rapidly than older arrivals during the first 3 years of residency in the United States. By contrast, there was no correlation between the Arabic richness, sibling interaction and age variables in our study (Table 3). After 2 years of residency, the Syrian children in this study are still Arabic dominant in terms of sibling interaction, peer socialization and listening-speaking activities at all ages. It is possible that a dominant language shift, and differences in this shift as a function of age, will emerge with longer residency.

Distal Home/Parent Factors. Maternal education played a significant role in both L1 and L2 outcomes in this study. Even for Arabic morphology, parental education variables were not significant as fixed effects, but entering these variables at Step 4 significantly increased model fit, suggesting some influence. Note that maternal education matters for English L2 acquisition even though mothers do not use English with their children. This result is consistent with the notion that maternal education indexes broader familial resources beyond specific properties of target language use (*cf.* Golberg et al., 2008; Prevoo et al., 2014). Our findings showing an association between maternal education and language outcomes is in line with much previous research on bilingual children (e.g., Golberg et al., 2008; Hammer et al., 2012; R. Jia & Paradis, 2015; Place & Hoff, 2016; Prevoo et al., 2014; Rojas et al., 2016; Sorenson Duncan &

Paradis, 2018). A more unique finding of our study is the contribution of paternal education to children's language development. We hypothesized that fathers might have more of an impact on the home language environment, and in turn, on children's language in these Syrian families because many were at home rather than in the work force and could interact more with the children. In support of this hypothesis, higher paternal education levels significantly predicted Arabic vocabulary, once other sources of variation were accounted for.

Conclusion

The home language environment of the Syrian children in this study appeared to be weaker than what has been observed in studies with more diverse samples of Canadian bilingual children in terms of parent factors and children's engagement in language-rich activities outside school. In addition to cognitive factors and amount of English schooling, proximal and distal home environment factors predicted individual differences in English-L2 lexical and morphological abilities. Furthermore, cognitive factors, age (= cumulative Arabic exposure) and parent factors predicted Arabic lexical and morphological abilities. The lack of evidence for an influence of proximal home factors on individual differences in the Arabic-L1 was attributed to the children being Arabic dominant and having relatively short residency in the host country. Because language environment supports bilingual development, if home language environments are weak for certain refugee children, additional language enrichment for children's L1 and L2 from schools and communities could be of benefit to them academically and for broader social inclusion.

References

- Albirini, A. (2014). Toward understanding the variability in the language proficiencies of Arabic heritage speakers. *International Journal of Bilingualism*, *18*(6), 730-765.
- Altman, C., Burstein Feldman, Z., Yitzhaki, D., Armon Lotem, S., & Walters, J. (2014). Family language policies, reported language use and proficiency in Russian–Hebrew bilingual children in Israel. *Journal of Multilingual and Multicultural Development*, 35(3), 216-234.
- Assadi, I, Shany, M., Ibrahim, R., Khateb, A., & Ben Simone, A. (2015). *The Arabic Language Assessment Battery*. Edmond Safra Brain Research Centre for the Study of Learning Disabilities. Tel Aviv: Yessod Publisher.
- Bates, D., Maechler, M., Bolker, B. & Walker, S. (2015). Fitting Linear Mixed-Effects Models Using lme4. *Journal of Statistical Software*, 67(1), 1-48. doi:10.18637/jss.v067.i01.

Barton, K., & Barton, M. K. (2015). Package 'MuMIn'. Version, 1, 18.

- Bayram, F., Rothman, J., Iverson, M., Kupisch, T., Miller, D., Puig-Mayenco, E., &
 Westergaard, M. (2017). Differences in use without deficiencies in competence:
 passives in the Turkish and German of Turkish heritage speakers in
 Germany. *International Journal of Bilingual Education and Bilingualism*, 1-21.
- Clarke, P. J., Snowling, M. J., Truelove, E., & Hulme, C. (2010). Ameliorating children's reading-comprehension difficulties: A randomized controlled trial. *Psychological Science*, 21(8), 1106-1116.
- Chondrogianni, V., & Marinis, T. (2011). Differential effects of internal and external factors on the development of vocabulary, tense morphology and morpho-syntax in successive bilingual children. *Linguistic Approaches to Bilingualism*, 1(3), 318-345.

- Cummins, J. (2000). *Language, power and pedagogy: Bilingual children in the crossfire*. Clevedon: Multilingual Matters.
- Dunn, L. M., & Dunn, D. M. (2007). PPVT-4: Peabody picture vocabulary test. Bloomington, MN: Pearson Assessments.
- Extra, G. & Yagmur, K. (2010). Language proficiency and socio-cultural orientation of Turkish and Moroccan youngsters in the Netherlands. *Language and Education 24*, 117–32.
- Flores, C., Santos, A. L., Jesus, A., & Marques, R. (2017). Age and input effects in the acquisition of mood in heritage Portuguese. *Journal of Child Language*, 44(4), 795-828. doi:10.1017/S0305000916000222.
- Golberg, H., Paradis, J. & Crago, M. (2008). Lexical acquisition over time in minority L1 children learning English as a L2. *Applied Psycholinguistics*, 29, 1-25.
- Govindarajan, K., & Paradis, J. (2019). Narrative abilities of bilingual children with and without Developmental Language Disorder (SLI): Differentiation and the role of age and input factors. *Journal of Communication Disorders*, 77, 1-16.
- Hadfield, K., Ostrowski, A., & Ungar, M. (2017). What can we expect of the mental health and well-being of Syrian refugee children and adolescents in Canada?. *Canadian Psychology/Psychologie canadienne*, 58(2), 194
- Hammer, C. S., Komaroff, E., Rodriguez, B. L., Lopez, L. M., Scarpino, S. E., & Goldstein, B. (2012). Predicting Spanish–English bilingual children's language abilities. *Journal of Speech, Language, and Hearing Research*, 55(5), 1251-1264.
- Hoff, E. (2006). How social contexts support and shape language development. *Developmental Review*, 26(1), 55–88. doi: 10.1016/j.dr.2005.11.002

- Immigration, Refugees and Citizenship Canada (2018). Syrian Refugees Family Composition ad hoc datasets. Retrieved from https://open.canada.ca/data/en/dataset/ca243c40-a6d3-4a46-a578-b4fad4369df0 on March 12 2019.
- Jia, G. (2008). Heritage language development, maintenance, and attrition among recent Chinese immigrants in New York City. In A. W. He & Y. Xiao (Eds.), *Chinese as a heritage language* (pp. 189–203). Honolulu, HI: National Foreign Language Resource Center/University of Hawaii Press.
- Jia, G., & Fuse, A. (2007). Acquisition of English grammatical morphology by native Mandarinspeaking children and adolescents: Age-related differences. *Journal of Speech, Language, and Hearing Research, 50*(5), 1280-1299.
- Jia, G., & Aaronson, D. (2003). A longitudinal study of Chinese children and adolescents learning English in the United States. *Applied Psycholinguistics*, *24*(1), 131-161.
- Jia, R. & Paradis, J. (published online March 12, 2018). The acquisition of Mandarin relative clauses by Mandarin heritage language children. *Linguistic Approaches to Bilingualism*. 1-31.
- Jia, R., & Paradis, J. (2015). The use of referring expressions in narratives by Mandarin heritage language children and the role of language environment factors in predicting individual differences. *Bilingualism: Language and Cognition*, 18, 737-752.
- Kaltsa, M., Prentza, A., & Tsimpli, I. M. (published online January 23, 2019). Input and literacy effects in simultaneous and sequential bilinguals: The performance of Albanian–Greekspeaking children in sentence repetition. *International Journal of Bilingualism*. doi: 10.1177/1367006918819867

- Kanu, Y. (2008). Educational Needs and Barriers for African Refugee Students in Manitoba. *Canadian Journal of Education*, 31(4), 915-940.
- Korntheuer, A., Maehler, D., & Pritchard, P. (2017). The Canadian and German contexts for refugee integration. In Korntheuer, A., Pritchard, P. & Maehler, D. (Eds.), *Structural scontext of refugee integration in Canada and Germany*. (GESIS-Schriftenreihe, 15).
 Köln: GESIS Leibniz-Institut für Sozialwissenschaften. http://nbn-resolving.de/urn:nbn:de:0168-ssoar-52101-0
- MacNevin, J. (2012). Learning the Way: Teaching and Learning with and for Youth from
 Refugee Backgrounds on Prince Edward Island. *Canadian Journal of Education*, 35(3), 48-63.
- Montrul, S. (2016). *The acquisition of heritage languages*. Cambridge: Cambridge University Press.
- Naglieri, J. A. (1985). *Matrix Analogies Test: Short Form (MAT-SF)*. San Antonio: Psychological Corporation.
- Nakagawa, S., & Schielzeth, H. (2013). A general and simple method for obtaining R² from generalized linear mixed-effects models. *Methods in Ecology and Evolution*, 4(2), 133-142.
- National Academies of Sciences, Engineering, and Medicine. (2017). Promoting the Educational Success of Children and Youth Learning English: Promising Futures. Washington, DC: The National Academies Press. doi: 10.17226/24677.
- Oh, J. S. & Fuligni, A. J. (2010). The role of heritage language development in the ethnic identity and family relationships of adolescents from immigrant backgrounds. *Social Development*, 19, 202–20.

- Oller, K.D., & Eilers, R. (2002). *Language and literacy in bilingual children*. Clevendon, UK: Multilingual Matters.
- Paradis, J. (2011). Individual Differences in Child English Second Language Acquisition: Comparing Child-Internal and Child-External Factors. *Linguistic Approaches to Bilingualism* 1:3, 213-237.
- Paradis, J., Rusk, B., Sorenson Duncan, T., & Govindarajan, K. (2017). Children's second language acquisition of English complex syntax: The role of age, input and cognitive factors. *Annual Review of Applied Linguistics*, 37, 1-20. doi: 10.1017/S0267190517000022
- Pham, G., & Tipton, T. (2018). Internal and External Factors That Support Children's Minority First Language and English. *Language, Speech, and Hearing Services in Schools*, 49(3), 595-606.
- Place, S., & Hoff, E. (2016). Effects and noneffects of input in bilingual environments on dual language skills in 2 ¹/₂-year-olds. *Bilingualism: Language and Cognition*, 19(5), 1023-1041.
- Prevoo, M. J., Malda, M., Mesman, J., Emmen, R. A., Yeniad, N., van Ijzendoorn, M. H., & Linting, M. (2014). Predicting ethnic minority children's vocabulary from socioeconomic status, maternal language and home reading input: different pathways for host and ethnic language. *Journal of Child Language*, 41(5), 963-984.
- Rice, M., & Wexler, K. (2001). *Rice Wexler Test of Early Grammatical Impairment*. San Antonio, TX: Harcourt Assessment.

- Rojas, R., Iglesias, A., Bunta, F., Goldstein, B., Goldenberg, C., & Reese, L. (2016). Interlocutor differential effects on the expressive language skills of Spanish-speaking English learners. *International Journal of Speech-Language Pathology*, 18(2), 166-177.
- Rothman, J., Long, D., Iverson, M., Judy, T., Lingwall, A., & Chakravarty, T. (2016). Older age of onset in child L2 acquisition can be facilitative: evidence from the acquisition of English passives by Spanish natives. *Journal of Child Language*, 43(3), 662-686.
- Sorenson Duncan, T., & Paradis, J. (in press). Home language environment and children's second language acquisition: The special status of input from older siblings. *Journal of Child Language*.
- Sorenson Duncan, T., & Paradis, J. (2018). How does maternal education influence the linguistic environment supporting bilingual language development in child second language learners of English? *International Journal of Bilingualism*, 1-16. doi: 10.1177/1367006918768366
- Statistics Canada (2019). Results from the 2016 Census: Syrian refugees who resettled in Canada in 2015 and 2016. Catalogue no. 75-006-X. Retrieved from <u>https://www150.statcan.gc.ca/n1/en/catalogue/75-006-X201900100001 on March 12,</u> 2019.
- Tibi, S. (2016). Cognitive and linguistic factors in reading Arabic: The role of morphological awareness in reading (Unpublished doctoral dissertation, Queen's University, Canada).
- Tseng, V., & Fuligni, A. J. (2000). Parent–adolescent language use and relationships among immigrant families with East Asian, Filipino, and Latin American backgrounds. *Journal* of Marriage and the Family, 62, 465–476.

- Unsworth, S., Argyri, F., Cornips, L., Hulk, A., Sorace, A., & Tsimpli, I. (2014). On the role of age of onset and input in early child bilingualism in Greek and Dutch. *Applied Psycholinguistics*, *35*, 765–805.
- Whiteside, K. E., Gooch, D., & Norbury, C. F. (2017). English language proficiency and early school attainment among children learning English as an additional language. *Child Development*, 88(3), 812-827.

Appendix

Selected rating scales from the ALEQ-4 for language input-output in L1 versus L2 among family members, frequency of engagement in language rich activities in an average week, parent self-rated fluency in English and parent interactions in English outside the home.

1. Language input-output among family members: Scales like those below for fathers, older siblings and younger siblings were also included.

3.1 What language does the mother speak to the child?

0_0				
1	2	3	4	5
Mainly or Only Arabic	Usually Arabic / English	Arabic and English	Usually English/ Arabic	Mainly or only English
ENG: 0-20%	sometimes	equally	sometimes	ENG: 80-100%
ARAB: 80-100%	ENG: 30%	ENG: 50%	ENG: 70%	ARAB: 0-20%
	ARAB: 70%	ARAB: 50%	ARAB: 30%	

3.2 What language does the child speak to the mother?

1	2	3	4	5
Mainly or Only Arabic	Usually Arabic / English	Arabic and English	Usually English/ Arabic	Mainly or only English
ENG: 0-20%	sometimes	equally	sometimes	ENG: 80-100%
ARAB: 80-100%	ENG: 30%	ENG: 50%	ENG: 70%	ARAB: 0-20%
	ARAB: 70%	ARAB: 50%	ARAB: 30%	

2. Frequency of engagement in language rich activities in English and Arabic.

4.1 How much time does your child spend doing speaking/listening activities in <u>English</u> in a week? Examples: *watching TV shows, movies, YouTube, Netflix, music, phone, Skype, What's App (oral), singing, poetry, story-telling*

1	2	3	4	5
0-1 hours	1-5 hours	5-10 hours	10-20	20+
Never/almost never	A little	Regularly	Often	Very often

4.2 How much time does your child spend doing speaking/listening activities in Arabic in a week?

Examples: watching TV shows, movies, YouTube, music, ?, phone, Skype, What's App (oral), singing, poetry, storytelling

1	2	3	4	5
0-1 hours	1-5 hours	5-10 hours	10-20	20+
Never/almost never	A little	Regularly	Often	Very often

4.3 How much time does your child spend doing reading/writing activities in <u>English</u> in a week? Examples: *Reading books (for school or pleasure), websites, messaging (texts, email, Facebook, Instagram, Snapchat), homework*

1	2	3	4	5
0-1 hours	1-5 hours	5-10 hours	10-20	20+
Never/almost never	A little	Regularly	Often	Very often

4.4 How much time does your child spend doing reading/writing activities in <u>Arabic</u> in a week? Examples: *Reading books (for school or pleasure), websites, messaging (texts, email, Facebook, Instagram, Snapchat), homework, Koran*

1	2	3	4	5	
0-1 hours	1-5 hours	5-10 hours	10-20	20+	
Never/almost never	A little	Regularly	Often	Very often	

4.5 How much time does your child spend attending religious services, prayers, or community events in <u>Arabic</u> in a week?

1	2	3	4	5
0-1 hours	1-5 hours	5-10 hours	10-20	20+
Never/almost never	A little	Regularly	Often	Very often

4.6 How much time does your child spend doing extra-curricular activities in <u>English</u> in a week?

	/						
Examples: sport, dance, music, after school programs (Boys & Girls Club, homework club)							
1	2	3	4	5			
0-1 hours	1-5 hours	5-10 hours	10-20	20+			
Never/almost never	A little	Regularly	Often	Very often			

4.7 How much time does your child spend in heritage language classes in Arabic in a week? (Outside school)

1	2	3	4	5
0-1 hours	1-5 hours	5-10 hours	10-20	20+
Never/almost never	A little	Regularly	Often	Very often

4.8 How much time does your child spend playing with friends in English in a week?

Example: before/after school or at recess, family friends, neighbourhood friends

1	2	3	4	5	
0-1 hours	1-5 hours	5-10 hours	10-20	20+	
Never/almost never	A little	Regularly	Often	Very often	

4.9 How much time does your child spend playing with friends in Arabic in a week?

Example: before/after school or at recess, family friends, neighbourhood friends

1	2	3	4	5	
0-1 hours	1-5 hours	5-10 hours	10-20	20+	
Never/almost never	A little	Regularly	Often	Very often	

3. Parent self-rated fluency in English. An identical scale for fathers was included.

5.11 How well does the mother speak/understand English? (self-rating)

with the formation of the categories. Bottom for this champles of hanguage use in category					
1 Not Fluent in English	2 Limited Fluency in English	3 Somewhat Fluent in English	4 Quite Fluent in English	5 Very Fluent in English	
No understanding or speaking ability	Some understanding and can say short, simple sentences or phrases	Good understanding and can express myself on topics about myself, my family and my home	Very good understanding and can use English adequately for work and new situations. Can talk about complex ideas	Understand almost everything, even humour. Very comfortable expressing myself in English in all situations	
	e.g. Can answer the phone in English; can buy groceries at a store Words are strung together even if incorrectly	e.g. Can go to the doctor and describe what is wrong Mostly comprehensible even with grammatical errors	e.g. Can communicate effectively with teachers at parent teacher interviews; could work in the service- industry; can follow movies or television shows May still have some grammatical errors	Can speak confidently in new situations. Use English to talk about intangibles	

Note: Top row has descriptors of categories. Bottom row has examples of language use in each category

4. Parent interactions in English outside the home. An identical scale for fathers was included.

5.10 How often does the mother interact with people in English outside the home? (e.g., waiting at swimming lessons, teachers, neighbors, work, etc...)

1	2	3	4	5
0-1 hours	1-5 hours	5-10 hours	10-20	20+
Never/almost never	A little	Regularly	Often	Very often